DAIRYMAN 2015 Canada dairy statistics

MPS 20.5%

Whey 9.2%

NMC 3.0%

Cheddar cheese 3.9%

2015

Dairy products

entering

Canada

Cheese **5.5%** Yogurt 0.5%

Movements made in Western Canada

Progressive Dairyman Editor Karen Lee

Both British Columbia and Manitoba grew in herd size enough to out-rank Saskatchewan and Alberta, respectively. British Columbia's average herd grew by 12 cows to 172, ranking it second in the country for herd size. Alberta's average herd size shrunk by one cow and Manitoba's gained nine cows to 149, moving it to a ranking of

Even though Alberta decreased in herd size, it did have the most noticeable increase in milk per cow compared to last year at 8.7 percent. It now ranks second in the country in that category. New Brunswick also grew in milk per cow enough to increase in ranking

Growth in the installation of robotic milking facilities remained steady throughout most of the country when compared to the two previous years, with the exception of two provinces. Quebec installed only half the number of robots in 2015 than it did in 2013 and 2014. Meanwhile British Columbia installed robots at three times the rate it had in

In terms of trade, the amount of imports remained the same, while exports dropped to widen Canadian's dairy trade balance to -\$689 million. This extends the negative dairy trade trend established since 2009. **PD**

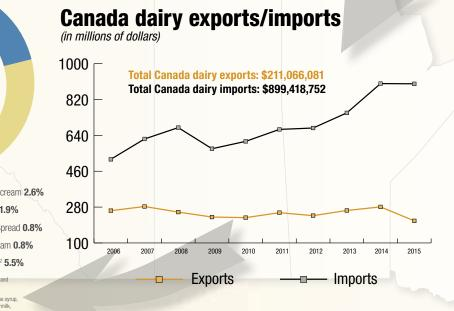
Top 10 countries selling dairy products to Canada



Top 10 countries buying Canada dairy products

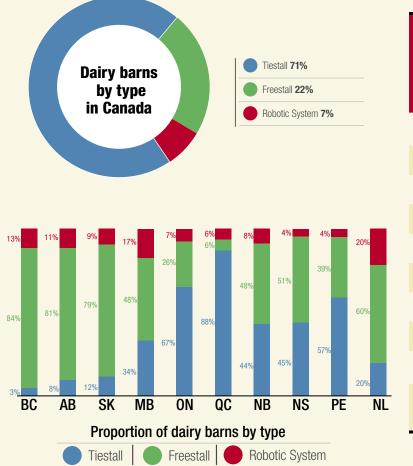
| Rank | Country | 2015 Exports (in dollars) | Percent change from 2014 |
|------|----------------|------------------------------|-----------------------------|
| 1 | U.S. | \$104,190,298 | -12% |
| 2 | Egypt | \$20,105,514 | 8% |
| 3 | China | \$9,885,094 | 102% |
| 4 | Mexico | \$9,405,192 | -24% |
| 5 | Saudi Arabia | \$7,295,357 | -26% |
| 6 | South Korea | \$6,151,847 | 16% |
| 7 | Thailand | \$5,636,565 | -31% |
| 8 | United Kingdom | \$4,731,187 | -51% |
| 9 | Cuba | \$4,448,029 | -64% |
| 10 | Brazil | \$4,040,403 | -50% |





Source: Statistics Canada

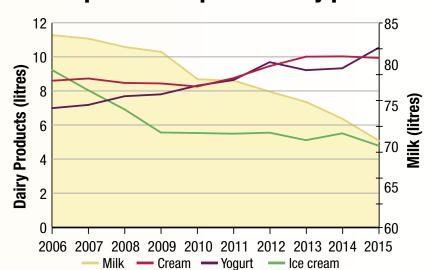
2015 Dairy barns by type

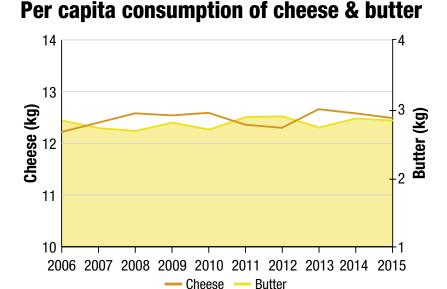


| Province | Tiestall | | | Freestall | | | Robotic System | | |
|---------------------------|----------|------------------------------------|--------------|-----------|------------------------------------|--------------|----------------|------------------------------------|--------------|
| | Number | Increase/ decrease from 2014 | Herd size | Number | Increase/ decrease from 2014 | Herd size | Number | Increase/ decrease from 2014 | Herd size |
| British Columbia | 10 | -1 | 65 | 255 | -2 | 183 | 39 | +13 | 113 |
| Alberta | 33 | -7 | 80 | 318 | -15 | 152 | 44 | +6 | 131 |
| Saskatchewan | 11 | 0 | 83 | 73 | -10 | 205 | 8 | +1 | 132 |
| Manitoba | 60 | -6 | 83 | 84 | -10 | 197 | 30 | -1 | 182 |
| Ontario | 1,879 | -95 | 59 | 734 | -33 | 133 | 198 | +34 | 103 |
| Québec | 3,793 | -212 | 57 | 264 | -25 | 119 | 238 | +25 | 101 |
| New Brunswick | 53 | -2 | 60 | 58 | -7 | 125 | 9 | +2 | 76 |
| Nova Scotia | 49 | 0 | 55 | 56 | -1 | 103 | 4 | +1 | 96 |
| Prince Edward Island | 48 | -4 | 65 | 33 | 0 | 110 | 3 | 0 | 214 |
| Newfoundland and Labrador | 1 | 0 | 110 | 3 | 0 | 167 | 1 | 0 | 113 |

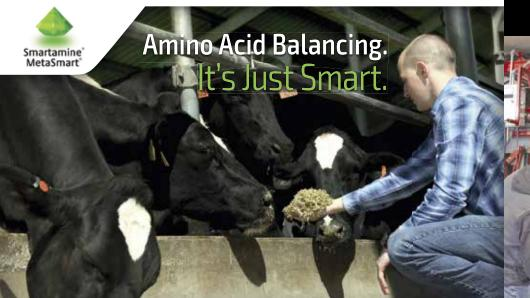
Source: Canadian Dairy Information Centre, www.dairyinfo.gc.ca

Per capita consumption of dairy products





Source: Statistics Canada



Protects your herd and your future.

To learn more, visit feedsolutions.adisseo.com or contact your nutritionist.





WWW.SUPERVISORSYSTEMS.COM



Technology to protect the health of your investment.

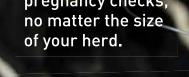


(715) 755-3575 • Email: ksather@feedsupervisor.com



Efficient & reliable pregnancy checks, of your herd.

contact@bcftechnology.com 507-529-8200 | 800-210-9665 www.bcftechnology.com



BCF

Technology

2015 Canada dairy statistics BCF. SUPERVISOR MILKSPECIALTIES ANIMAL NUTRITION







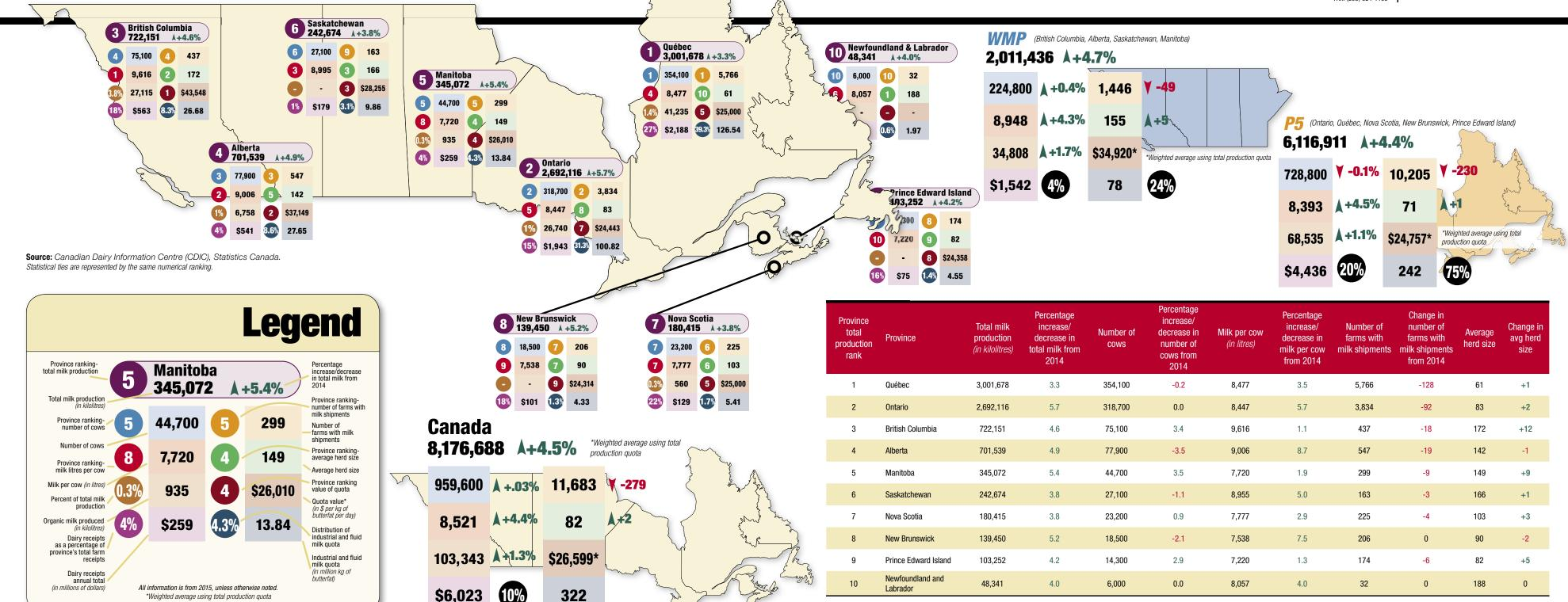


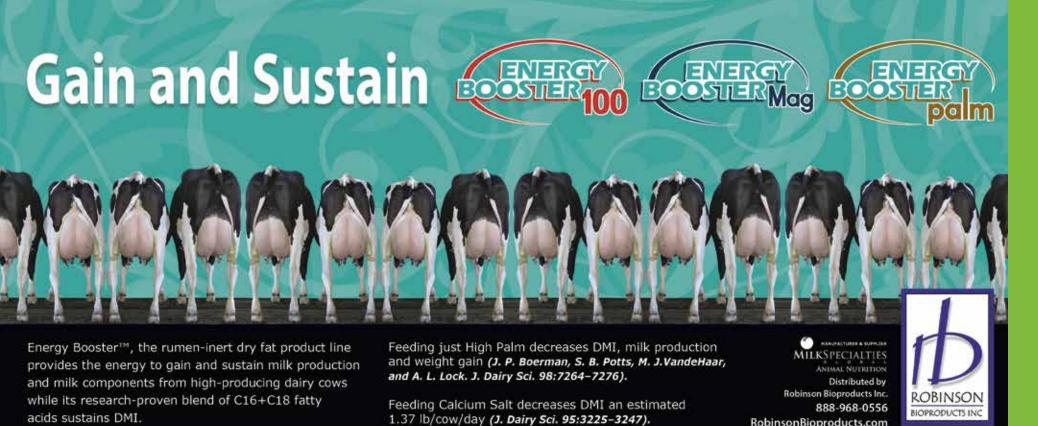




.progressivedairycanada.com







\$6,023

TOPVAC

Polyvalent inactivated vaccine in an injectable emulsion against bovine mastitis

8.176.688

4.5

959.600

0.03

8.521

4.4

11.683







Kane Veterinary Supplies 11204 186 Street NW Edmonton, AB, T5S 2W2 Phone: (780) 453-1516

Laboratorios Hipra, S.A. Avda, la Selva, 135 17170 Amer (Girona)

Tel. (34) 972 43 06 60 Fax (34) 972 43 06 61 hipra@hipra.com www.hipra.com